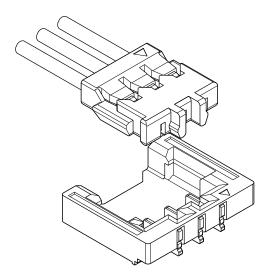


# **ACHF** CONNECTOR



# 1.2 mm pitch/Disconnectable Crimp style connectors



This ACHF connector is compact and low profile type, height 1.43 mm and width 4.95 mm, 1.2 mm pitch wire-to-board connector.

- High-strength
- Top entry but side feed type
- Connector for power supply (Power supply circuit: 2.5 A, Signal circuit: 1.0 A)

# Specifications-

• Current rating: 2.5 A AC, DC (AWG #28)

(Signal circuit of 4 and 6 circuits is 1.0 A.)

					C	Current unit: A
No. of circuits	1	2	3	4	5	6
3	2.5	2.5	2.5			
4	2.5	1.0	1.0	2.5		
6	2.5	2.5	1.0	1.0	2.5	2.5

- · Voltage rating: 50 V AC, DC
- Temperature range: -25°C to +85°C

(including temperature rise in applying

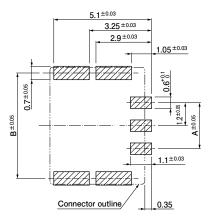
electrical current)

- Contact resistance: Initial value/ 10 mΩ max.
  - After environmental tests/ 20mΩ max.
- Insulation resistance: 100 MΩ min.
- Withstanding voltage: 500 VAC/minute
- Applicable wire: Conductor size/ AWG #30 to #28 Insulation O.D./ 0.5 to 0.63 mm
- \* Compliant with RoHS.
- \* Refer to "General Instruction and Notice when using Terminals and Connectors" at the end of this catalog.
- \* Contact JST for details.

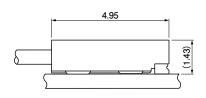
## Standards -

Recognized E60389

#### PC board layout and Assembly layout



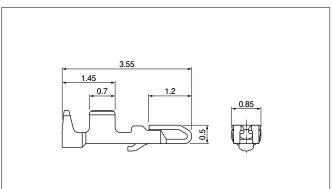
No. of	Dimensions (mm)		
circuits	Α	В	
3	2.4	5.5	
4	3.6	6.7	
6	6.0	9.1	



Note: 1. The above figure is the figure viewed from the connector mounting side.

2. Tolerances are non-cumulative: ± 0.05 mm for all centers. The dimensions above should serve as a guideline. Contact JST for details.

## Contact



Model No.	Applica	ble wire	Insulation O.D. (mm)	Q'ty / reel	
woder No.	mm <sup>2</sup>	AWG#	insulation O.D. (IIIII)		
SACHF-003GAC-P0.2	0.05 to 0.08	30 to 28	0.5 to 0.63	40,000	

#### Material and Finish

Copper alloy, nickel-undercoated, gold-plated

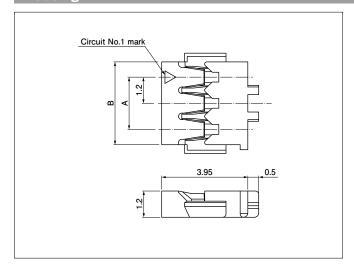
## RoHS compliance

	Crimping	Applicator				
Contact	machine	Crimp applicator	Dies	Crimp applicator with dies		
SACHF-003GAC-P0.2	VD KON	MKS-L-10-4	MK/SACHF-003-02	APLMK SACHF003-02		
SACIT-003GAC-P0.2	AF-NZIN	_	_	_		

Note: Contact JST for fully automatic crimping applicator.

# **ACHF CONNECTOR**

# Housing



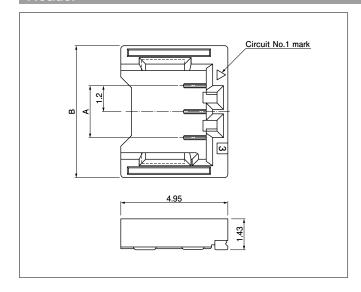
No. of circuits	Model No.	Dimensions (mm)		Q'ty /
		Α	В	bag
3	ACHFR-03V-H	2.4	3.8	1,000
4	ACHFR-04V-H	3.6	5.0	1,000
6	ACHFR-06V-H	6.0	7.4	1,000

#### Material

PBT, UL94V-0, gray

RoHS compliance

## Header



No. of circuits	Model No.	Dimensions (mm)		Q'ty /
		Α	В	reel
3	BM03B-ACHFKS-GACN-ETF	2.4	6.1	6,000
4	BM04B-ACHFKS-GACN-ETF	3.6	7.3	6,000
6	BM06B-ACHFKS-GACN-ETF	6.0	9.7	6,000

#### Material and Finish

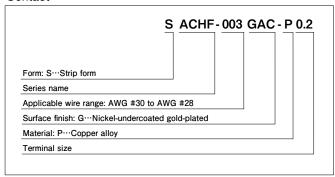
Contact: Copper alloy, nickel-undercoated, gold-plated (nickel-stripe)
Housing: Heat resisting resin, UL94V-0, black
Reinforcement: Copper alloy, copper-undercoated, tin-plated (reflow treatment)

RoHS compliance This product displays (LF)(SN) on a label. Note: The products listed above are supplied on embossed-tape.

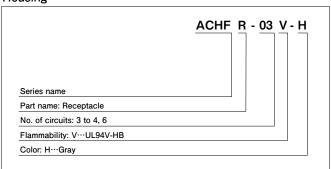
# **ACHF CONNECTOR**

# Model number allocation

#### Contact



#### Housing



#### Header

