

SMALL PC CARD CONNECTOR MB TYPE

68-circuit Small PC card connector



1.0mm pitch 68-circuit dual-row connector for small PC card, conforming to PCMCIA/JEIDA standard.

Features-

Socket

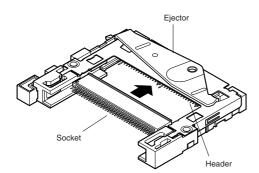
Socket is of straddle-type, designed to accommodate PC board between the two solder tail rows.

• Header

Header is with stand-off 0mm, available in both normal and reverse types.

• Ejector

Ejector is, with the left button, to be assembled (with screws) after header is mounted. The frame has the contact point for the grounding clip on the small PC card. <Card frame (for types I & II cards)>



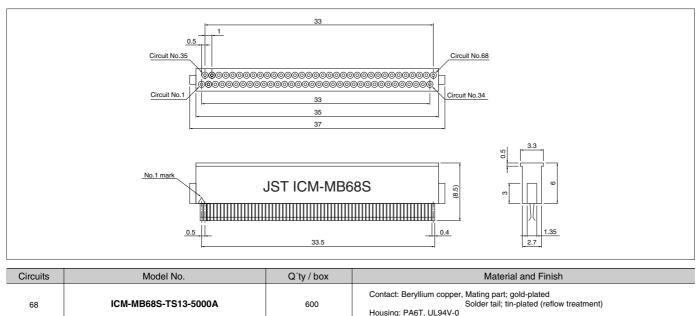
Specifications -

- Current rating: 0.5A AC, DC/line
- Temperature range: -40°C to +85°C
 - (including temperature rise in applying electrical current)
- Contact resistance: Initial value/40m Ω max. After environmental testing/max.
 - 20m Ω variation from initial value.
- Withstanding voltage: 500V AC/minute
- Insulation resistance: 1,000M Ω min.(intial)
- Matinng/unmating life: 10,000 cycles
- Circuits: 68-circuits
- * Compliant with RoHS.
- * Refer to "General Instruction and Notice when using Terminals and Connectors" at the end of this catalog.
- * Contact JST for details.



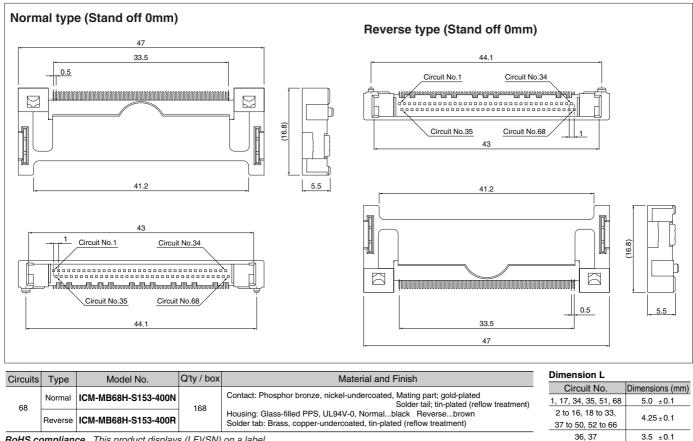
SMALL PC CARD CONNECTOR **MB** TYPE

Socket



RoHS compliance This product displays (LF)(SN) on a label.

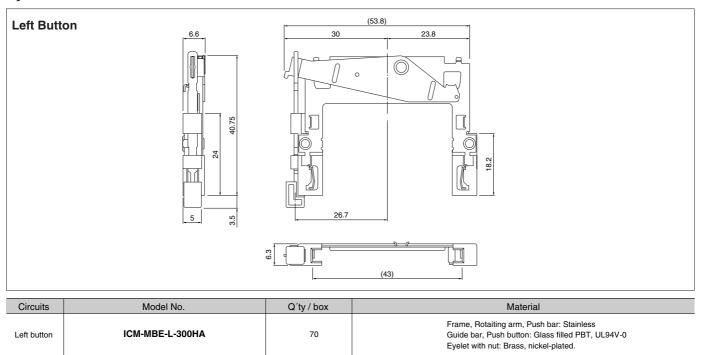
Header -



RoHS compliance This product displays (LF)(SN) on a label.

SMALL PC CARD CONNECTOR MB TYPE

Ejector



RoHS compliance

PC board layout (viewed from component side)

